

Innovative and Open Network Architectures for research and education networks and automated operation through SDN

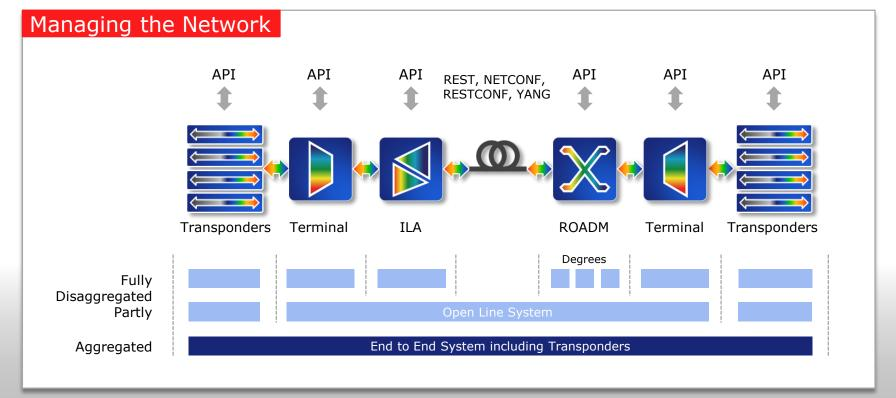
Dr. Stephan Neidlinger, Jornadas Tecnicas de RedIRIS Valencia, November 16, 2016

Abstract

The presentation will discuss innovative and open network architectures for modern research and education networks. The challenges associated with such open network approaches will be analyzed and solutions will be proposed. A particular focus will be on automated operation through software defined networking. Usual listed benefits of SDN include the potential for increasing network agility, functionality, and availability while reducing production cost. However one of the most important drivers for network operators is multi-layer coordination which leads to increased network flexibility especially in open multi-vendor environments.



Open Optical Layer System Options





Voyager White-Box Solution

- Designed by Facebook; developed by the Telecom Infra Project (TIP); announced at TIP inaugural summit (Menlo Park, CA, USA, November 1 and 2, 2016)
- Voyager is an Open Packet DWDM Transponder platform:
 - 12 x 100Gbit/s QSFP 28 clients
 - 4 x 200Gbit/s 16QAM on the line side
 - 200Gbit/s tested up to 180 km
 - IP/MPLS support for e g oversubscription
 - 1RU device



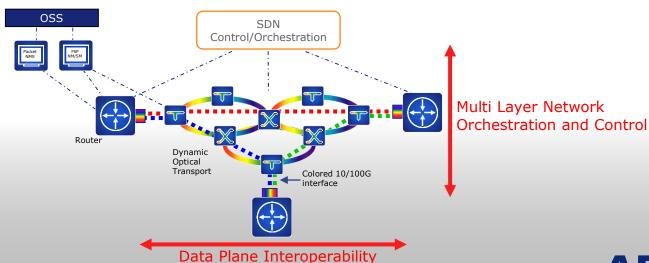
- Sales channel
- Network management software
- Network operations center
- Maintenance services





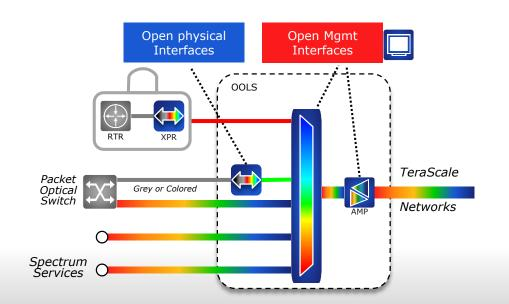
Open Optical Layer System Challenges

- Challenge #1
 - Data Plane Interoperability
- Challenge #2
 - Multi Layer Network Orchestration and Control





Key Challange #1: Data Plane Interoperability

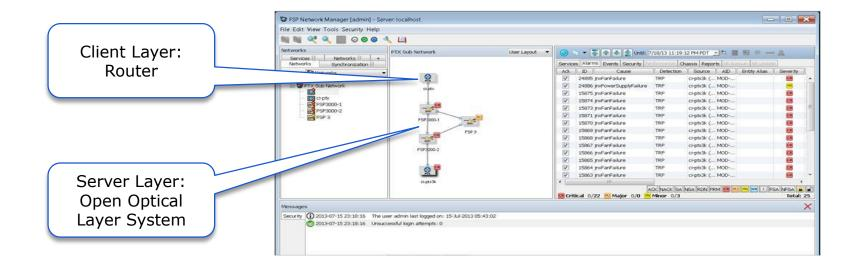


- Open Optical Layer Systems have evolved with the emergence of advanced modulation schemes and software-defined management of network infrastructures.
- The separation of the optical layer from the terminals enable operators to introduce terminal equipment innovations much faster.

Optical layer system needs to be able to route & provision External Wavelength Service



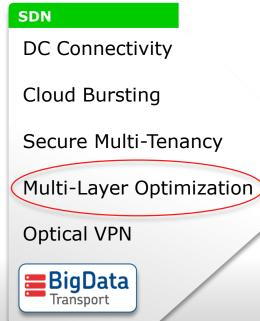
NETWORK MANAGEMENT SUPPORT OF EXTERNAL WAVELENGTH SERVICE

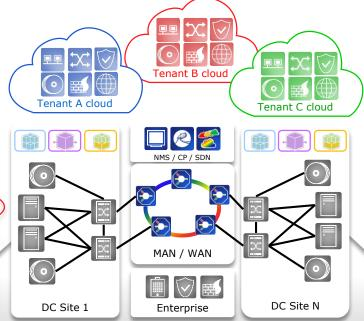






Challenge #2 Multi Layer Network Orchestration and Control





Abstraction

Virtualization

Open APIs

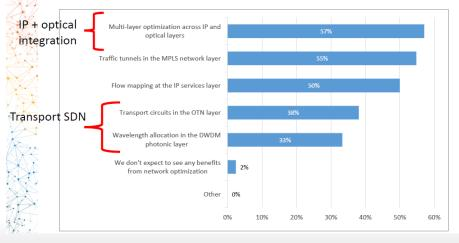
1TB Data Transfer	
Speed	Duration
10G	15 min
1G	2.5h
100M	1 day

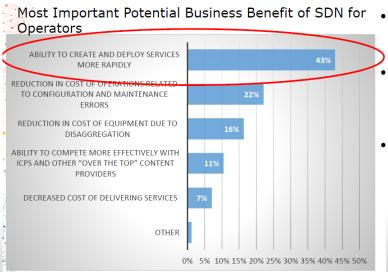
Transport SDN turns the Transport Network into a programmable Resource



Heavy Reading's Carrier SDN Service Provider Perspectives

Q: Where does your company expect to see the biggest benefits from network optimization over the next three years?

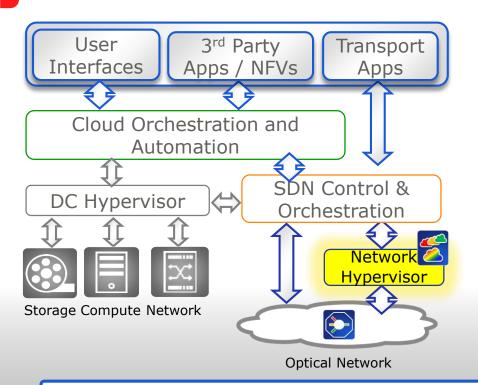




Automated Multi Layer SDN for faster Service Deployment



SDN Network Architecture



Virtualized Apps and NVF Network Functions

 Network appliances e.g. Firewall, virtual Router, Intrusion Detection et.al

Cloud Orchestration and Automation

- Open Software for orchestration of storage, processing and networking resources
- Automates cloud management
- Manages virtual functions and connectivity

SDN Control and Orchestration

- Allows automation and programming of physical network resources
- Supports virtualization of network resources

Optical Network Programmability and Automation



Application Programming Interfaces



- Preferred for scripting
- L2/L3 vendor's look and feel

- Network Configuration Protocol
- Successor to SNMP
- Multiple configuration data stores (candidate, running, startup)
- Network-wide transactions & telemetry

Simple, web-based protocol
 HTML Create/Read/Update/Delete

Stateless/idempotent

 REST-based access to NETCONF datastores candidate/active/startup)



YANG

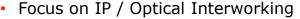
YANG Data Models

ONF Transport-API

- Focus on Transport Networks
- Services
 - Topology discovery
 - Connectivity management
 - Path computation
 - Virtual networks
 - Notifications
- Interface between hierarchical controllers

OPEN NETWORKING FOUNDATION

IETF TEAS TE Topology





- Generic topology (TE topology)
- Has to be augmented for specific devices
 - WSON
 - Flexi-grid
- Supports overlays (virtual networks) and SRLGs

Google OpenConfig



- Device configuration oriented
- Models for a variety of technologies
- Optical model rather new and empty
- No topology view
- Good performance monitoring capabilities
- Strong consortium of operators and service providers

AT&T OpenROADM



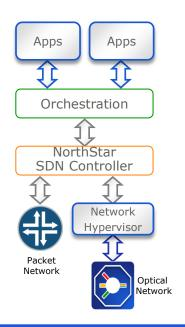
- Focusing on ROADMs
- Very close to the structure of a ROADM node
- Topology modeled
- Capable of path computation and wavelength assignment
- Flexi-grid currently not supported
- · Vendor-driven consortium



IEFT INTEROP EXAMPLE: JUNIPER NETWORKS

DEMONSTRATION AT SDN OPENFLOW WORLD CONGRESS, DUESSELDORF, GERMANY, OCTOBER 12-16, 2015





- Juniper's and ADVA's integrated SDN architecture enables multi-layer coordination which delivers benefits like:
 - Reduced time-to-market
 - Automated network operations
 - Decreased operational efforts
 - Increased overall network availability
- Use/show cases:
 - Multilayer Visualization on NorthStar
 - NorthStar configures Diverse Shared Risk Link Group Label Switched Path Pair
 - Service recovery after fiber cut

Multi-layer integration leads to SDN enabled top-down network performance optimization





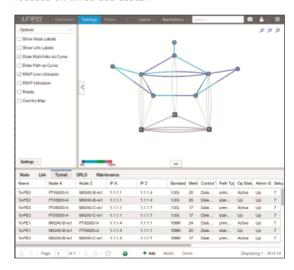
SOFTWARE DEFINED PACKET-OPTICAL NETWORKING

DEMONSTRATION AT SDN OPENFLOW WORLD CONGRESS, DUESSELDORF, GERMANY, OCTOBER 12-16, 2015



Use Cases

Juniper Networks and ADVA Optical Networking is showcasing its Packet-Optical SDN Architecture at the SDN OpenFlow World Congress 2015. The demonstration focuses on three use cases.



Use Case 1: Multi-Layer Visualization

- NorthStar connects to Network Hypervisor
- Network Hypervisor pushes abstract optical topology, including Shared Risk Link Group information, to NorthStar
- NorthStar displays topology of both IP and transport layers

Use Case 2: Diverse Shared Risk Link Group Label Switched Path Pair

 NorthStar provisions two SRLG diverse LSPs with abstract optical topology information from Network Hypervisor

Use Case 3: Fiber Cut

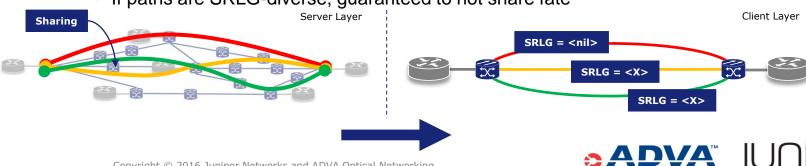
- Simulate fiber cut in optical network (and failure of associated IP links)
- · Optical Network GUI visually shows failure
- Network Hypervisor pushes abstract topology update to NorthStar
- · NorthStar visually shows failed optical link
- · NorthStar visually shows new LSP path



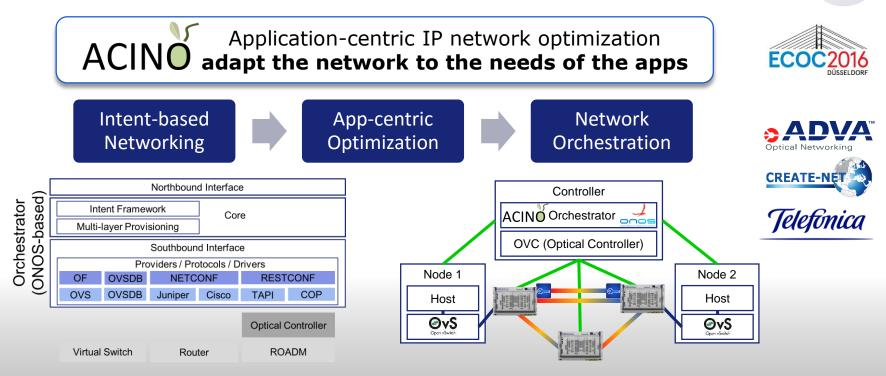


Benefit Example: Diversity Control

- Abstract Links reflect diversity of server network
 - Server network connections may share fate
 - Multiple wavelengths which share the same fiber
 - Path computations in client network may require diversity
 - Abstract links must expose fate sharing of server network connections
- Shared Risk Link Groups (SRLGs)
 - Integer annotations to TE links, identifying fate-sharing groups
 - SRLGs are per-layer/domain, must be coordinated
 - Path computation considers annotations as constraints
 - If paths are SRLG-diverse, guaranteed to not share fate



First Demonstration of an Automatic Multilayer Intent-Based Secure Service Creation by an Open Source SDN Orchestrator



Thomas Szyrkowiec, Michele Santuari, Mohit Chamania, Domenico Siracusa, Achim Autenrieth, Victor Lopez, "First Demonstration of an Automatic Multilayer Intent-Based Secure Service Creation by an Open Source SDN Orchestrator", ECOC 2016 PDP





Thank You













IMPORTANT NOTICE

The content of this presentation is strictly confidential. ADVA Optical Networking is the exclusive owner or licensee of the content, material, and information in this presentation. Any reproduction, publication or reprint, in whole or in part, is strictly prohibited.

The information in this presentation may not be accurate, complete or up to date, and is provided without warranties or representations of any kind, either express or implied. ADVA Optical Networking shall not be responsible for and disclaims any liability for any loss or damages, including without limitation, direct, indirect, incidental, consequential and special damages, alleged to have been caused by or in connection with using and/or relying on the information contained in this presentation.

Copyright © for the entire content of this presentation: ADVA Optical Networking.